


Folding Face Cloths



Simply Special Ed

Skill of the Month Folding Face Cloths





Dear Family,

This month our Life Skills Center will focus on Folding Facecloths. If you could also work on generalizing this skill at home it would be very helpful for your child. If you have any materials that could help us learn this skill, feel free to send them in. And as always, if you would like visuals for this skill to use at home, please ask in your child's communication notebook!


Thanks.

Visuals

















Task Analysis











Tip: Velcro on schedule board or paint stick for easy access.

Skill: Folding Face Cloths

Page #

Student:											
Date	Prompt Level	I	2	3	4	5	6	7	8	q	Ю
				<u> </u>							
				<u> </u>							
		<u> </u>	<u> </u>	<u> </u>	<u> </u>					<u> </u>	
			 '	 '		<u> </u>				<u> </u>	
	<u> </u>	<u> </u>	 '	 '	<u> </u>	<u> </u>	<u> </u>		<u> </u>	<u> </u>	
	<u> </u>	<u> </u>	 '	<u> </u>	<u> </u>	<u> </u>	<u> </u>		<u> </u>	<u> </u>	
	<u> </u>		<u> </u>	<u> </u>	<u> </u>	<u> </u>	<u> </u>		<u> </u>	<u> </u>	
	<u> </u>	<u> </u>	 '	<u> </u>	<u> </u>	<u> </u>	<u> </u>		<u> </u>	<u> </u>	
			<u> </u>			<u> </u>	<u> </u>		<u> </u>	<u> </u>	
		<u> </u>	<u> </u>		<u> </u>	<u> </u>	<u> </u>		<u> </u>	<u> </u>	
	<u> </u>	<u> </u>	<u> </u>	<u> </u>	<u> </u>	<u> </u>	<u> </u>		<u> </u>	<u> </u> '	
	<u> </u>		<u> </u>	<u> </u>	<u> </u>	<u> </u>	<u> </u>		<u> </u>	<u> </u>	
			<u> </u>	<u> </u>						<u> </u>	

Skill: Folding Face Cloths

Page #

Student:									
Date	Prompt Level	Get Materials	Take one towel	Fold in half	Fold in half again	Take one towel	Fold in half	Place in pile	% accuracy
								© Si	imply Special Ed



I have completed my Life Skills Center! Please help me show off my skill at home!

Awarded to:

Teacher:____

Date:____




Click the image below to grab the bundle!

Monthly Life Skills Centers

Click the image below to grab the bundle!





Simply Special Ed